


PRIVATE TREATY SALE

Surplus Marine Construction Assets

Crane Barges, Deck Barges, Survey Boats, Tugboats, Vibratory Pile Driver, Drop Hammers, Hydraulic Excavators & Crawler Cranes





M Hilco. Industrial PRIVATE TREATY SALE

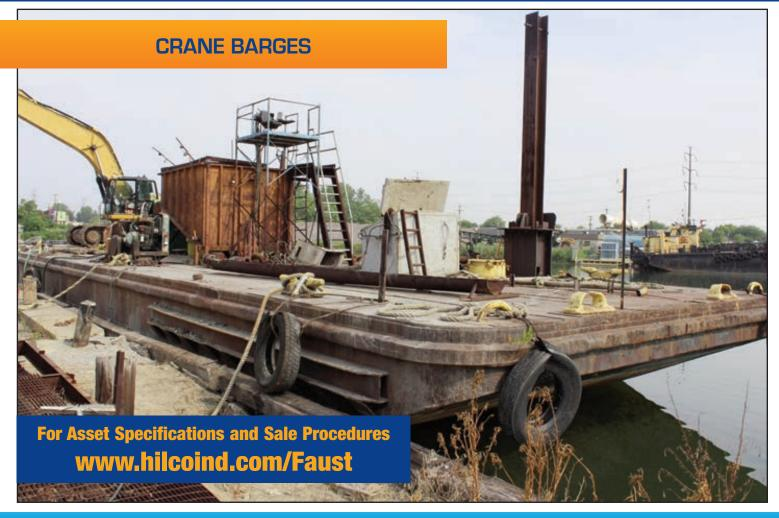
FAUST CORPORATION

1040 Riverside (Oakwood at Rouge River Drawbridge) Dearborn, MI 48120 Assets located in various locations

in Detroit & surrounding area.

For further information please contact Jody Bacque at +1 616.420.1471 or Email: jbacque@hilcoglobal.com





CRANE BARGES • DECK BARGES • SECTIONAL BARGE • BARGE PUSHER

CRANE BARGES

- 1 144' X 27' X 11' "BEAUBIEN" CRANE BARGE, S/N 1685564, 357 ton Capacity, (2) Spud Wells w/ Spuds, American Hoist & Derrick Model 50-B Dual Drum Diesel Powered Winch, S/N H3393-DD, 2-53 Detroit Diesel, Custom Built Dredge Material Mixing System w/Hydraulic Valves & Dredge Booster Pump to Convert Excavated Material
- 1 107' X 38' X 7' "COMANCHE" CRANE BARGE, (4) Spud Wells w/ 60' Spuds, Clyde 3-Drum Diesel Powered Winch, 4-71 Detroit Diesel, *Note – This Asset Not Available Until November
- 1 88' X 30' X 6' "MERGANSER" CRANE BARGE, S/N 694896. (2) Spud Wells w/ 40' Spuds, Timberland Ellicott Ltd Model HR80-2-254 Dual Drum Diesel Powered Winch, S/N 74-12480, 4-71 Detroit Diesel, *Note – This Asset Not Available Until November
- 1 60' X 24' X 4.5' "FAUST 2" CRANE/DECK BARGE, S/N 170546, (2) Spud Wells w/ Spuds, Timberland & Ellicott Ltd Dual Drum Diesel Powered Winch, 4-53 Detroit Diesel









DECK BARGES

- 165' X 42.7' X 11'-9" "FAUST 140" "ABS" GREAT LAKES LOAD LINE DECK
- BARGE, S/N 170010, 1200 Ton Capacity
 165' X 42.7' X 11'-9" "FAUST 141" "ABS" GREAT LAKES LOAD LINE DECK BARGE, S/N 170011, 1200 Ton Capacity
- 131' X 34.1' X 8.8' "FAUST 147" & "FAUST 148" "ABS" GREAT LAKES LOAD LINE DECK BARGES, S/Ns 174591, 174592, 650 Ton Capacity, *Note - These Assets Not Available Until November
- 120' X 30' X 7' "FAUST 31" DECK BARGE, S/N 646255, 450 Ton Capacity, Flat Deck, *Note - This Asset Not Available Until November



SECTIONAL BARGE & BARGE PUSHER

- SHUGART 41.3' X 10.3' X 5' SECTIONAL BARGE, (6 Sections) - (2) w/ Spud Wells, (4) Flat Deck *Note Poisiden Pusher in Photo Is To Be Offered Separately
- POISIDEN MODEL HBP-106 DIESEL POWERED HYDRAULIC BARGE PUSHER, S/N NA, Perkins 4-Cyl. Diesel, 841 Hours

WORK BARGES

- 1 40' X 14' WORK BARGE, S/N NA
- 6 8' X 20' FLOATING WORK BARGES



TUG BOATS • WORK BOATS • HYDRAULIC EXCAVATORS

TUG BOATS

- 1 "CORMORANT" 300-HP STEEL TUG BOAT, S/N 976390, 25' x 14' x 4.5', Twin 6-71 150-HP Detroit Diesels, *Note – This Asset Not Available Until November
- 1 "LINNHURST" 150-HP STEEL TUG BOAT, S/N 257377, 38' x 10' x 5', Detroit Diesel 6-71 150-HP Diesel

WORK BOATS

- 1 BOSTON WHALER FRONTIER 27' FIBERGLASS WORK BOAT, S/N NA, Twin Johnson 150-HP Outboard Motors, Rubber Rails, Cabin, w/ Tandem Axle Trailer, ID # MC7221SK
- 1 19' STEEL WORK BOAT, w/ Johnson 50-HP Outboard Trailer, Tandem Axle Trailer, #MC 9791 TK
- 16' STEEL WORK BOAT, Max. HP 20, Max. Person & Gear Rating 750 Lbs., No Motor, ID # MC-5776-T5
- 1 16' FIBERGLASS WORK BOAT, S/N 1053, No Motor, ID # MC1741PB, w/ Trailer
- 1 15' STEEL WORK BOAT, No Motor








- HYDRAULIC EXCAVATORS

 1 CATERPILLAR MODEL 336DL LONG REACH HYDRAULIC EXCAVATOR, S/N 0336DPW3K01504 (2010), Long Reach Boom & Stick, 33-1/2" TBG, EROPS, Electronic Bucket Monitor System, w/ Cable Arm 2.5 Cu. Yd. Dredgi
- 1-CATERPILLAR MODEL 330BL LONG REACH HYDRAULIC EXCAVATOR, S/N 6DR02863 (1999), Long Reach Boom & Stick, 33-1/2" TBG, Mechanical Thumb, EROPS, w/ Cable Arm 46" 1 Cu. Yd. Bucket w/ Teeth, 14,401 Hours
- CATERPILLAR MODEL 345BL HYDRAULIC EXCAVATOR, S/N 5WS00205 (1998), Standard Boom/Stick, EROPS, Digging Bucket w/ Teeth, 5,444 Hours *Note - This Asset Not Available Until November
- CATERPILLAR MODEL 231DLC HYDRAULIC EXCAVATOR, S/N 1NK0046 (1991), Standard Boom/Stick, EROPS, CF Mechanical Quick Disconnect, Digging Bucket w/ Teeth, 4,742 Hours





CRAWLER CRANES • HYDRAULIC CRANE • PILE DRIVING EQUIPMENT



CRAWLER CRANES

- 1 LINK BELT MODEL LS318 80 TON CRAWLER CRANE, S/N 21G3-214B, CAT 3306 Diesel, 130' Angle Boom (20'+10+20+20+ Mounted / 10'+20'+30' Extra), Twin Disc Torque Converter, Front Drum PLL *Note - This Asset Not Available Until November
- P&H MODEL 5060 60 TON CRAWLER CRANE, S/N 50938, 4-71 Detroit Diesel, Hydraulic Expandable Carriage, 36" Flat Pads, 125' Tubular Boom (20' Base, 10' Insert, 50' Insert, 15' Tip, plus Extra 30' Insert), Ball, 8,441 Hours Indicated On Meter
- 1 LINK BELT MODEL LS108B 45 TON CRAWLER CRANE, S/N 9LG3987, 4-71 Detroit Diesel, Hydraulic Expandable Carriage, Direct Drive, Friction Drum, Auxiliary Hydraulic Winch, 80' Angle Boom (20' Base, 10', 10', 20' Inserts, 20' Tip) *Note - This Asset Not Available Until November
- 1 LINK BELT MODEL LS108B 45 TON CRAWLER CRANE, S/N 9LG3471, 4-71 Detroit Diesel, Torque Converter, Fairleads, Tagline, 2-Drum, Front Drum PLL, 70' Angle Boom (20' Base, 10', 20' Inserts, 20' Tip)

HYDRAULIC CRANE

1 - PETTIBONE MODEL 80SCP 40 TON ROUGH TERRAIN HYDRAULIC CRANE, S/N 08-9ES7268P. 37' – 112' Boom, 6V-71 Detroit Diesel, 4WD, 4WS, 26.5-25 Pneumatic Tires, 4,190 Hours

LOADER BACKHOE

1 – CATERPILLAR MODEL 416B TURBO 4X4 BACKHOE LOADER, S/N 8SG07602 (1995), Enclosed Cab, Extendable Backhoe, Auxiliary Hydraulics, Tires – 19.5L20R/12.58018F, GP Bucket, 22" Digging Bucket, 5,550 Hours

Make Offers Now at www.hilcoind.com/Faust







PILE DRIVING EQUIPMENT

- 1 MOVAX MODEL SP100 ROBOTIC VIBRATORY SHEET & PILE DRIVER, S/N 03014 (2003), Mounted On Daewoo Model Solar 330-III Hydraulic Excavator, S/N 0428 (2003), EROPS, Standard Boom/Stick, Robotic Control Sensors, Cab Mounted Control Computer & Display Monitor, Hatz Silent Pack Auxiliary Hydraulic Booster, 4,625 Hours
- 1 LINKBELT MODEL 180 20 TON DOUBLE ACTION DIESEL PILE DRIVER, S/N 180-918, Hammer Wt. 4,550 Lbs., Ram Wt. 1,725 Lbs., w/ 35' Fairleads
- 1 H&M MODEL H-150E VIBRO HYDRAULIC VIBRATORY DRIVER/EXTRACTOR PILE DRIVER, S/N 01518, No Power Unit Included
- DEMAG MODEL D8-22 60 TON SINGLE ACTION DIESEL PILE DRIVER, S/N NA, w/ 40' Fairleads
- 1 CONMACO MODEL D50 15,000 LB. CABLE AIR HAMMER
- 7 PILE DRIVING FAIRLEADS, from 20' x 21" to 45' x 21"



CLAMSHELL BUCKETS • HYD. EXCAVATOR ATTACHMENTS • TRUCK AIR COMPRESSORS • WELDER / GENERATORS • CONTAINERS

CLAMSHELL BUCKETS


- 1 CABLE ARM 6 YD. ENVIRONMENTAL CLAMSHELL BUCKET, S/N 90-99R
- 1 CABLE ARM 3 YD. CLAMSHELL BUCKET
- 1 3 YD. CLAMSHELL BUCKET
- 1 HENDRIX 2-1/2 YD. CLAMSHELL DIGGING BUCKET
- 1 OWEN 2 YD. CLAMSHELL BUCKET
- 1 1-1/2 YD. CLAMSHELL DIGGING BUCKET
- 1 ROCK GRAPPLE ATTACHMENT

MARINE ACCESSORIES

- 1 7,160 LB. ANCHOR ATTACHMENT
- 1 2,460 LB. ANCHOR ATTACHMENT
- 2 BUOY ATTACHMENTS

HYDRAULIC EXCAVATOR ATTACHMENTS

- 1 CAT 330 STANDARD BOOM / STICK ATTACHMENT, S/N E65176551, 22' Boom, 12'-6" Stick, Plumbed, w/ CF Quick Couple Attachment
- 1 CAT 330 STANDARD BOOM / STICK ATTACHMENT, S/N 121000248581, 22' Boom, 12'-6" Stick, Plumbed, Thumb Mounts
- 1 LEVEL CUT CABLE ARM 1CU.YD. HYDRAULIC CLAMSHELL BUCKET ATTACHMENT, Fits CAT 336, Footprint 5' x 6', Wt. 2800 Lbs.
- 1 CENTRAL FABRICATORS 54" DIGGING BUCKET ATTACHMENT, S/N 164775, w/ Teeth, 2.78 Cu.Yd., Fits CAT 336DB
- 1 CF 52" DIGGING BUCKET ATTACHMENT, w/Teeth, Fits CAT 330, #AT91875
- 1 CAT 345 30" DIGGING BUCKET ATTACHMENT, w/ Teeth, #AT4108
- 1 96" DREDGING BUCKET ATTACHMENT, Fits CAT 231 w/ Q.C.
- 1 82" DREDGING BUCKET ATTACHMENT, Fits CAT 345
- 1 CAT 330 74" DREDGING BUCKET ATTACHMENT, Wt. 1550 Lbs
- 1 CABLE ARM 48" BUCKET ATTACHMENT, Fits CAT 336
- 1 SOLESBEE'S SE15 MECHANICAL THUMB ATTACHMENT, S/N 85139
- 1 MECHANICAL THUMB ATTACHMENT





















For Asset Specifications and Sale Procedures www.hilcoind.com/Faust

TRUCK

1 – FORD MODEL F800 20' SINGLE AXLE FLATBED TRUCK, VIN 3FENF801XXMA08794 (1999), Diesel, Automatic, 26,000 Lb. GVWR, Steel Deck

PORTABLE AIR COMPRESSORS

- 1 GARDNER DENVER DIESEL POWERED AIR COMPRESSOR, 4-71 Detroit Diesel, 2-Axle Chassis, w/ Estimated 300-Lb. Sandblast Pot, Breathable Airline Filter, Blast Hood
- 1 SULLAIR MODEL 750DTO-CAT 750 CFM DIESEL POWERED PORTABLE AIR COMPRESSOR, S/N 004-108680, 3306B CAT Diesel, Tandem Axle Chassis
- 1 SULLAIR MODEL 185DPQ-JDD 185 CFM DIESEL POWERED PORTABLE AIR COMPRESSOR, S/N 104503, John Deere Diesel
- 1 JOY DIESEL POWERED PORTABLE AIR COMPRESSOR, S/N 11354, Model NA

PORTABLE WELDER / GENERATORS

- 1 MILLER MODEL TRAILBLAZER 300D DIESEL POWERED PORTABLE WELDER GENERATOR, S/N LA197094, Weld Output 200 Amp AC / 280CC 290CV Amp DC, AC Power Output 9.0 Kw Max./8.0 Kw Cont., 1 Phase, Diesel, w/ Custom Lifting Cage
- 1 MILLER MODEL BOBCAT 225 CC/CV AC/DC PORTABLE WELDER GENERATOR, S/N LG081566, Kohler 23 HP Gas Engine, 10,000 Watt
- 1 MILLER MODEL TRAILBLAZER 301D DIESEL POWERED CC/CV AC/DC PORTABLE WELDER GENERATOR, S/N LC259101, 10,000 Watt

CONTAINERS

- 2 20' ROLL-OFF CONTAINERS, w/ Hinged Rear Gate
- 3 20' EXCAVATION CLEAN-OUT HOLDING CONTAINERS, 6' High Sides, Fixed Sides & Ends

















Hilco. Industrial PRIVATE TREATY SALE

